GRAPHTEC

Improving work efficiency in pattern making

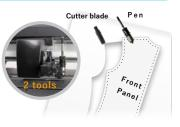
Garment Pattern Cutter CE8000-130AP

Reliable cutting / plotting quality, Intuitive operation, Easy to use



Dual tool configuration for cutting and plotting

It holds both a pen and a blade. The pen is for plotting and detailing graded patterns with seams text, notches, grain direction, etc. The blade is to make the perforated cut of the pattern outline. The tool is automatically switched for cutting and plotting as needed, ensuring a high quality pattern and maximum productivity.



Wireless function (included as Standard)

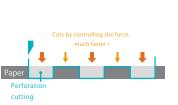
Wireless function enables users to output via multiple personal computer and install anywhere in your office without being limited by the cable length.


Media feeding stability (4 push rollers as standard)

Pressure of the 2 middle push rollers can be adjusted in two levels, it helps to prevent media lifting.



Perforation cutting is performed by controlling the cutting force instead of blade up/down movements, dramatically increasing throughput. The force is controlled by the design software using a new command.

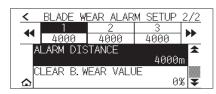




www.graphteceurope.eu

Blade / Pen wear level alarm function

Able to measure cutting distance of consumables such as blades and pens, and set conditions for tool replacement.



High adaptability to the operating environment

The design of the media feed system ensures that loaded media is acclimated to the ambient temperature and humidity before plotting or cutting. The userselectable media pre-feed function sets two outer tracks, enhancing media handling. Together, these two media feed elements ensure reliable cutting and plotting quality within the desired operating environment.

Spesifications	i			
Item		CE8000-130AP		
Configuration		Grit-rolling type		
Drive method		Digital servo drive		
Max. cutting area (W × L) (*1)		1220mm×50m		
Cutting area of guaranteed accuracy (*1)		1200mm×3m		
Mountable media width (*2)	Minimum	594mm		
	Maximum	1321mm		
Mountable roll media inside- diameter		3 inches		
Mountable roll media outside- diameter		Max. 200mm		
Number of push rollers		4 rollers		
Cutting speed		Max. 600mm/s (All directions)		
Cutting force		Tool holder : 4.41N (450gf) Pen holder : 2.94N (300gf)		
Min. character size		5mm (0.197in.) alphanumeric Helvetica med. Font (*1)		
Mechanical resolution		0.005mm		
Programmable resolution		GP-GL: 0.1 / 0.05 / 0.025 / 0.01mm, HP-GL [™] (*3): 0.025mm		
Repeatability (*1)		D.1mm or less / in unit of 2m (Designated Film and Cut Conditions		
Mountable number of tools		2 tool		
Pen types		Dil-based ballpoint pen, Water-based fiber-tip pen		
Interface		USB2.0 (Full Speed), Wireless LAN IEEE 802.11b/g/n		
Buffer memory		2MB		
Command sets		GP-GL / HP-GL [™] (*3) (Control panel switching)		
Display		Touch panel (240-dot × 128-dot)		
Power source		AC100V-120V / AC200V-240V, 50/60Hz(Auto switch)		
Power consumption		140W or less		
Operating environment		10 to 30 $^\circ$, 35 to 75% R.H. (non-condensing)		
Guaranteed accuracy environment		16 to 32°C , 35 to 70% R.H. (non-condensing)		
External dimensions (*5) (approx. W x D x H)		1644 × 1219 × 1076mm		
Weight (*5) (approx.)		45.5kg		
Compatible OS (*6)		Windows 11 / 10		
Operating env	ironment	10 to 30 $^\circ\!\!\!C$, 35 to 75% R.H. (non-condensing)		
This is the specialized model for high grade fine paper for annarel use				

* This is the specialized model for high grade fine paper for apparel use.

*1 *2

- Operated with Graphtec specified cutting condition and media. Mountable media width. The minimum paper width with guaranteed accuracy is the width when the push rollers are placed on 5mm inside of both side of media. Sheet paper (cut paper) is not guaranteed. HP-6L[™] is a registered trademark of Hewlett-Packard Company.
- *3 *4 *5 *6

This is an option provided at the factory. Stand and basket are included. Graphtec does not support software/driver used with operating systems that have become obsolete and are no longer supported by the OS developer.

Brand names and product names listed in this brochure are the trademarks or registered trademarks of their respective owners.

Items mentioned are subject to change without notice. For more information about product, please check the website or contact your local representive.

Before using it, please read the user manual and then please use it properly in accordance with the description.



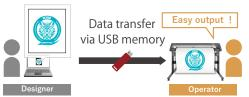
Kruisweg 801-B, 2132NG Hoofddorp, Netherlands

To avoid malfunction or electric shock, please ensure ground connection and use it in specified power source. GRAPHTEC

Data output via USB flash memory without PC

USB memory reading port enables users to output data via USB flash memory without PC or dedicated software. * The USB memory format only supports FAT32.

- Please note that NTFS and exFAT are not supported.



Adopting touch panel

The operability has been improved by adopting touch panel. Frequently used functions are displayed as icons. It can also be operated with mechanical keys.

Standard accessories

Safety Manual

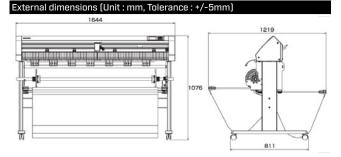
- AC power cable • Cutter Blade Holder(PHP33-09N-HS)
- Accessory case
- Stand with Basket

Cutter Blade(CB09UB-1P)

anual before us

- Ballpoint pen holder(PHP34-BALL)
- Oil-based ballpoint pen(KB700-BK) WLAN module set
 - WEB download guide

Supplies		
Item	Part-No.	Description
Cutter plunger	PHP33-CB09N-HS	Cutter plunger for Φ0.9mm x1
	PHP33-CB15N-HS	Cutter plunger for Φ1.5mm x1
Blade	CEO9UB-5	Φ0.9mm, 45º, Supersteel (for PVC film)
	CB15U-5	Φ1.5mm, 45º, Supersteel (for paper, cardboard)
Loupe	PM-CT-001	Blade loupe (for PHP33/PHP35 series)
Fiber-tip pen holder	PHP31-FIBER	x1
Ballpoint pen	KF700-BK	Black x10
	KF700-RD	Red x10
Ballpoint pen holder	PHP34-BALL	x1
Ball point pen refill	KB700-BK	Black x10
Cutting mat	PM-CR-015	for CE8000-130 x2
USB cable	PM-ET-001	Cable length: 2.9m x1



IS compliant produc CE8000-130AP_JE10995_1D

Website https://graphteceurope.eu